BAM OCTOBER-2014

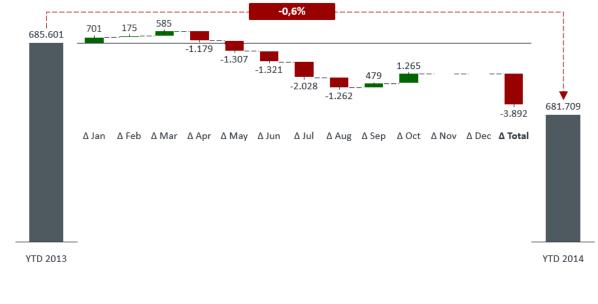
BUSINESS AVIATION MONITOR



» The industry's best reference for a snapshot analysis of market activity «



October activity represented the largest jump in flights so far this year, and adds a 2nd consecutive month of YOY growth, following the steady 5 month decline April-August.



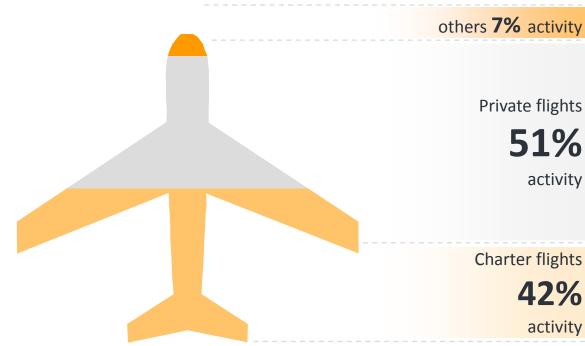
For the European and peripheral Nth Africa

and Middle East market:

- Analysis of key factors influencing this month
- Monthly YTD analysis departures & hours
- 5 year growth path for private and charter flights Analysis by fleet, aircraft
- segment and aircraft type

others 7% activity

Flight activity by mission type during October 2014



Business Aviation flights October [YOY]

at selective airports

country connection, see

COMMENT:

the trend and value of: Private flights, by sector and hours, by OEM and aircraft

For all city pairs, airports,

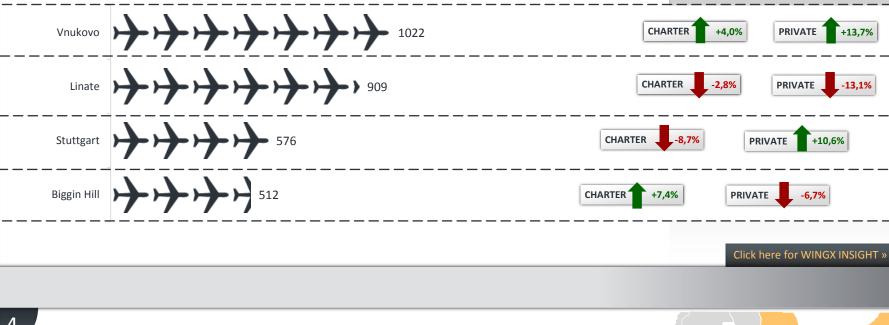
segment and aircraft type Charter flights, by sector and hours, by OEM and aircraft

segment and aircraft type

- Other flights, including government, training, medical and special cargo
 - of aircraft movement

By season, month, and day

Click here for WINGX INSIGHT »

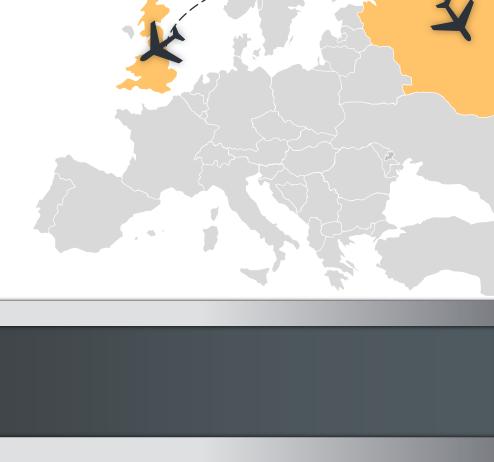


343 (+19,7%) sectors

Connection focus:

UK - RUSSIA

in OCT-2014



378

Jul-14 Aug-14 Sep-14 Oct-14

336

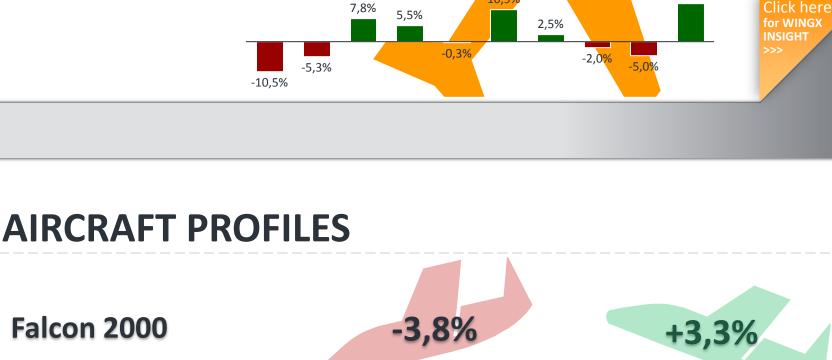
13,1%

Falcon 2000

[2014 YTD (JAN-OCT)]

FLIGHT TREND

Italy - Germany



+19,9%

Charter Flights

426

387

306

Jan-14 Feb-14 Mar-14 Apr-14 May-14 Jun-14

180

Citation Mustang

MORE FROM WINGX SURVEYS - CONSULTING - FORECASTS

City pair

connections

Seasonality by year,

» Movement trends

» Pricing benchmarks

» Competing airports / FBO

with a dashboard to track and evaluate

Market valuation

Activity associated

revenues, fuel,

catering, MRO

CUSTOMERS

» MRO providers

» Aircraft operators

» Financial institutions

KPIs such as charter

their performance against the market «

movements

Connections, main

» WINGX provides its customers

FOR GLOBAL BUSINESS AVIATION

register, age, location, operators, seasonal week and time of day, trends, handling mission type, hours, cycles, sector pattern, routing demand, fuel uplift calendar even analysis

Airport

TRACKER

AIRPORT

Aircraft

activity

Type, OEM, tail,

» Revenue models

- » Fuel needs by aircraft type » Utilisation analysis » Uplift hot spots
- » Market sizing

» Passenger trends

» Key route tracking

» Revenue potential

» Market opportunities

review of this month compared

to last 5y same month

» Fleet size / age analysis » Utilization trends

» Ground operations

» US FAA

» OEMs

» EUROCONTROL » National ANSPs » BizAv associations

DATA SOURCES

- surveys

INSIGHT INTO SPECIFIC REGIONAL ACTIVITY

DETAILED AGGREGATE INDUSTRY ANALYSIS

activity by country europe; nth africa; middle east **INSIGHT INTO KEY ROUTES & CITY PAIRS**

industry cycle q-q analysis

of activity; all; private; charter

flights shown by jet; turbo; piston, by charter; private

incoming flight trends from change in most popular charter & private city pairs yoy

evolving trends in connections major global regions between all euro markets

EMAND FOR COMPETING AIRCRAFT TYPES demand by ac segment; by market share and yoy change sector; oem charter; private top aircraft ch & private

split of activity by mission type;

ytd hours gained and lost all leading ac

flights gained lost ytd charter and private

ACTIVITY BY LEADING/GROWING AIRPORTS

WINGX Advance GmbH Conventstraße 8-10

22089 Hamburg, Germany

leading 20 airports by activity;

DISCLAIMER:

www.wingx-advance.com

+5,2%

Private Flights

FUEL UPLIFT

ANALYSIS

CHARTER

MARKET

MRO

» Facilities pricing

» Market pricing research

Operator

analysis

Aircraft fleet, type,

activity ranking, key

city pairs, airport base

certificate, age,

» FBO surveys

last 12m evolution of total hours of operation

highlight fastest growing & declining airports

The recipient of the Business Aviation Monitor acknowledges the underlying terms and conditions as published on the WINGX website.

Managing Director: Christoph Kohler, Richard Koe

» Aircraft operator

market share and ytd m-m evolution of activity